



R6-L16AGM





					the special and the state of th		
Series	AGM-R	Warranty	See W	arranty	Terms		
Volts	6	Design	L16				
Cells	3						
Terminal Type		F23-1					
Included Hardware		M10 stainless bolts & washers					
Size & Thread		M10					
		Charge					
Charge Voltage Range		2.45 V/cell @ 25°C (77°F)					
Float Voltage Range		2.3 V/cell @ 25°C (77°F)					
Recommended Charge Current		70 A					
Maximum Charge Current		110 A					
Self-Discharge Rate		Less than 2% per month at 25°C (77°F)					
Internal Resistance		2.0 mΩ					
		Capacity					
Cold Crank A	mps (CCA) 0°F / -18	B°C			760		
Capacity Affe	ct by Temperature		40°C (104°F)	25°C (77°F)	0°C (32°F)	-15°C (5°F)	
			102%	100%	85%	65%	
		C 'I / AMD I				45	

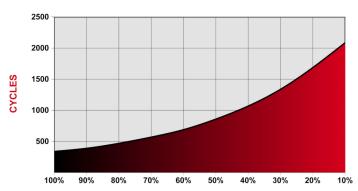
Capacity									
Cold Crank Amps (CCA) 0°F / -18°C				760					
Capacity Affect by Temperature				40°C (104°F	25°	-	0°C (32°F)	-15°C (5°F)	
				102%	10	0%	85%	65%	
Hour Rate	Capacity / AMP Hour			(Current / AMPs				
@ 100 Hour Rate		420	АН			4	2.0 A		
@ 20 Hour Rate	380 AH					19.00 A			
@ 10 Hour Rate	342 AH			34.2 A					
@ 5 Hour Rate	306 AH			61.2 A					
Cut Off Voltage			Const	ant Cu	rrent	Disc	harge		
1.00 VDC		1 hr	2 hr	3 hr	4 hr	5 hr	8 hr	10 hr	
1.80 VPC		190.4	113.6	90.0	71.5	61.2	42.1	34.2	

Specifications				
Weight	55 kg	121 lbs		
Length	295 mm	11.61"		
Width	180 mm	7.09"		
Height Incl. Term.	423 mm	16.65"		

Product measurements & weights are calculated based on sample data. Individual specifications are subject to vary due to the manufacturing process & battery components.

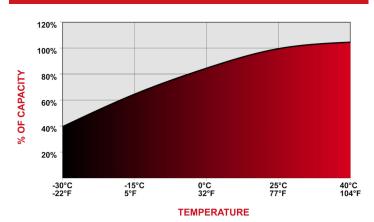
Container	ABS
Cover	ABS
Handles	Rope / Plastic Handle

Cycle Life vs. Depth of Discharge

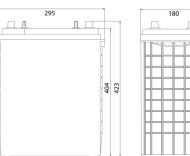



DEPTH OF DISCHARGE

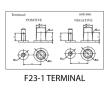
Capacity vs. Temperature



Detailed Illustration



















Rev.#1 | February 2024