



S6-460AGM-RE





Series	AGM-S	Warranty	See Warranty Terms		
Volts	6	Design	L16		
Cells	3				
Terminal Type		F23-1			
Included Hardware		M10 stainless b	M10 stainless bolts & washers		
Size & Thread		M10	M10		
Charge					
Charge Volta	age Range	2.45 V/cell @ 25°	2.45 V/cell @ 25°C (77°F)		

Charge Voltage Range	2.45 V/cell @ 25°C (77°F)		
Float Voltage Range	2.3 V/cell @ 25°C (77°F)		
Recommended Charge Current	85 A		
Maximum Charge Current	125 A		
Self-Discharge Rate	Less than 2% per month at 25°C (77°F)		
Internal Resistance	1.6 mΩ		
Capacity			

Cold Crank Amps (CCA) 0°F / -18°C		1500		
Marine Crank Amps (MCA) 32°F / 0°C		1800		
Reserve Capacity (RC @ 25A)		885 N	linutes	
Reserve Capacity (RC @ 75A)		229 N	Minutes	
Capacity Affect by Temperature	40°C (104°F)	25°C (77°F)		-15°C (5°F)
	102%	100%	85%	65%

Hour Rate	Capacity / AMP Hour	Current / AMPs	
@ 100 Hour Rate	460 AH	4.6 A	
@ 20 Hour Rate	415 AH	20.75 A	
@ 10 Hour Rate	374 AH	37.4 A	
@ 5 Hour Rate	340 AH	68 A	

Cut Off Voltage	Constant Current Discharge					
1.75 VPC	1 hr	2 hr	3 hr	5 hr	8 hr	10 hr
1.75 VPC	232	123	93.9	68	45	37.4

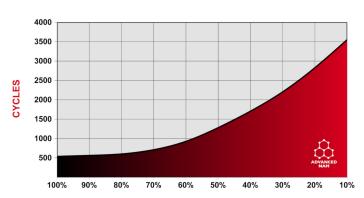
Specifications			
Weight	57 kg	126 lbs	
Length	295 mm	11.61"	
Width	180 mm	7.09"	
Height Incl. Term.	423 mm	16.65"	

Product measurements & weights are calculated based on sample data. Individual specifications are subject to vary due to the manufacturing process & battery components.

Container	ABS
Cover	ABS
Handles	Rope / Plastic Handle

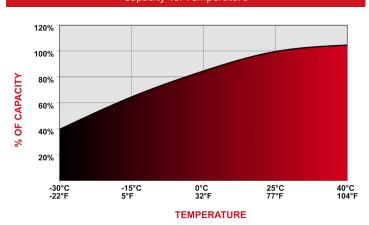
- Plastics are UL94 HB (UL94 V0 available)
- Valve regulated design with integral flame arrestor
 Non-Hazardous, Non-Spillable

Cycle Life vs. Depth of Discharge

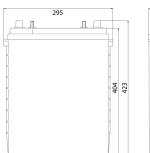


DEPTH OF DISCHARGE

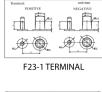
Capacity vs. Temperature



Detailed Illustration



















Rev.#5 | April 2024